

FURNITURE LIGHTING

www.speedtek.com.cn





Speedtek is specialized in production of home electronic and furniture lighting for almost 20 years. With the relocation to Dongguan, our goal was to strengthen our product development. So far we have launched new products such as drivers, table lamps with wireless charger, wireless or wired chargers, bluetooth headphones beanies, photo shoot lights, massage guns and so on. All of them received very good market response because of their high level of innovation and design. Our focus market includes European, American and Oceanian countries, with most OEM and ODM clients from the a.m. markets.

We proudly announce our own brand new production plant with modern testing facilities, well-equipped production lines, skilled workers and an experienced R&D team. All of our products retain the latest internationally recognized certificates incl. GS, CE, S, BS, UL, CETL, SAA etc.

We are ISO 9001:2015 and BSCI certified company.

We apply the newest technology and offer you professional products, which possess characteristics like smart controls, energy-saving solutions, modern lifestyle designs, convenient innovations, and much more. If you are interested in any of our products or have any inquiries, please do not hesitate to contact us. You are sincerely welcome to visit our factory or meet us at various trade fairs.



SNTLUX—— Our brand name for quality and smart furniture lighting

CONTENTS

LOW VOLTAGE SPOT LIGHTING

HIGH VOLTAGE SPOT LIGHTING

PANEL AND STRIP LIGHTING

LIGHTING SYSTEMS (CONTROLS & ACCESSORIES)

39

03

23

29



Cutout: Ø 68mm

SNT'LUX

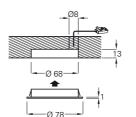
CL12R-CCT

RECESSED LED SPOT LIGHT CCT WARM WHITE AND DAY WHITE SWITCHING



Warm White 3000K Daylight 6500K

color temperature dimming



GENERAL FEATURES

- For recess mounting-screw fixing
- Light source: 2x36pcs. SMD 2835 LED
- High lumen output, homogenous light
- No visible LED dots
- Material: anodized aluminum ring with frosted cover
- Finish: satin nickel / polished chrome / aluminum brushed
- LED driver: constant voltage type
- Average lifespan: 25000hrs

ELECTRICAL AND PHOTOMETRIC CHARACTERISTICS

- Input voltage: DC 12/24V
- Lumen: 220Lm
- CRI: 80
- Angle: 120°
- Power: 3.8W
- Color temperature: 3000K/4000K/6500K
- Energy efficiency class: E

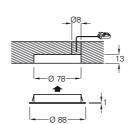
CL13R-CCT

RECESSED LED SPOT LIGHT CCT INVISIBLE LED DOTS 3.6W 300LM





color temperature dimming



GENERAL FEATURES

- For recess mounting-screw fixing
- Light source: 2x48pcs. SMD 2835 LED
- High lumen output, homogenous light
- No visible LED dots
- Material: anodized aluminum ring with frosted cover
- Finish: satin nickel / polished chrome / aluminum brushed
- LED driver: constant voltage type
- Average lifespan: 25000hrs

ELECTRICAL AND PHOTOMETRIC CHARACTERISTICS

- Input voltage: DC 12/24V
- Lumen: 240Lm
- CRI: 80
- Angle: 120°
- Power: 3.8W
- Color temperature: 3000K/4000K/6500K
- Energy efficiency class: E

SPECIFICATIONS

MODEL NO.	DESCRIPTION	WATT	LUMEN	LIGHT CABLE
CL12R-CCT	1 x LED spot light	3.8W	220	2m lead with mini connector
CL13R-CCT	1 x LED spot light	3.8W	240	2m lead with mini connector
120°	V 12V Kitchen		iving coom	

Cutout: Ø 78mm



LOW VOLTAGE SPOT LIGHTING

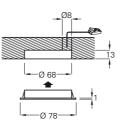
CL12R

RECESSED 36 x LED SPOT LIGHT INVISIBLE LED DOTS 3.8W 260LM

CL12D

RECESSED 36 x LED SPOT LIGHT INVISIBLE LED DOTS 3.8W 220LM CONSTANT VOLTAGE DIMMING





Cutout: Ø 68mm

GENERAL FEATURES

- For recess mounting
- Surface mounting ring optional
- Light source: 36pcs. SMD 2835 LED
- High lumen output, homogenous light
- No visible LED dots
- Material: anodized aluminum ring with frosted cover
- Finish: satin nickel / polished chrome / aluminum brushed
- LED driver: constant voltage type
- Average lifespan: 25000hrs

ELECTRICAL AND PHOTOMETRIC CHARACTERISTICS

- Input voltage: DC 12/24V
- CRI: 80
- Angle: 120°
- Color temperature: 3000K/4000K/6500K
- Energy efficiency class: E

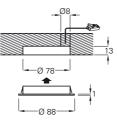
CL13R

RECESSED 48 x LED SPOT LIGHT INVISIBLE LED DOTS 3.8W 280LM

CL13D

RECESSED 48 x LED SPOT LIGHT INVISIBLE LED DOTS 3.8W 230LM CONSTANT VOLTAGE DIMMING





Cutout: Ø 78mm

5

GENERAL FEATURES

- For recess mounting
- Light source: 48pcs. SMD 2835 LED
- High lumen output, homogenous light
- No visible LED dots
- Material: anodized aluminum ring with frosted cover
- Finish: satin nickel / polished chrome / aluminum brushed
- LED driver: constant voltage type
- Average lifespan: 25000hrs

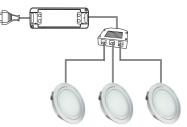
ELECTRICAL AND PHOTOMETRIC CHARACTERISTICS

- Input voltage: DC 12/24V
- CRI: 80
- Angle: 120°
- Color temperature: 3000K/4000K/6500K
- Energy efficiency class: E



SPECIFICATIONS

MODEL NO.	DESCRIPTION	VOLTAGE	WATT	LUMEN	LIGHT CABLE
CL12R	1 x LED spot light	DC 12V	3.8W	260	2m lead with mini connector
CL12R	1 x LED spot light	DC 24V	3.8W	250	2m lead with mini connector
CL12D	1 x LED spot light	DC 12V	3.8W	220	2m lead with mini connector
CL12D	1 x LED spot light	DC 24V	3.8W	250	2m lead with mini connector
CL12Rx3	3 x LED spot light with driver	DC 12V	3.8W	3 x 260	2m lead with mini connector
CL13R	1 x LED spot light	DC 12V	3.8W	280	2m lead with mini connector
CL13R	1 x LED spot light	DC 24V	3.8W	280	2m lead with mini connector
CL13D	1 x LED spot light	DC 12V	3.8W	230	2m lead with mini connector
CL13D	1 x LED spot light	DC 24V	3.8W	280	2m lead with mini connector
CL13Rx3	3 x LED spot light with driver	DC 12V	3.8W	3 x 280	2m lead with mini connector



SNT'LUX

CL07R

RECESSED 24 x LED SPOT LIGHT INVISIBLE LED DOTS 3.6W 240LM

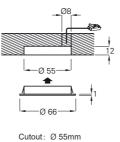
CL07E

RECESSED 24 x LED SPOT LIGHT ECONOMICAL VERSION 1.8W 100LM

CL07D

RECESSED 24 x LED SPOT LIGHT CONSTANT VOLTAGE DIMMING 3.6W 200LM





GENERAL FEATURES

- For recess mounting
- Light Source: 24 pcs. SMD 2835 LED
- High lumen output homogenous light
- No visible LED dots
- Material: anodized aluminium ring with frosted cover
- Finish: satin nickel / polished chrome / aluminum brushed
- LED drivers:constant voltage type
- Average lifespan: 25000hrs

ELECTRICAL AND PHOTOMETRIC CHARACTERISTICS

- Input voltage: DC 12V/24V
- CRI: 80
- Beam angle: 120°
- Color temperature: 3000K/4000K/6500K
- Energy efficiency class: E



CL07P

RECESSED 24 x LED SPOT LIGHT



SPECIFICATIONS

						-
MODEL NO.	DESCRIPTION	VOLTAGE	WATT	LUMEN	LIGHT CABLE	3
CL07R	1 x LED spot light	DC 12V	3.6W	250	2m lead with mini connector	
CL07R	1 x LED spot light	DC 24V	3.6W	200	2m lead with mini connector	
CL07Rx3	3 x LED spot light with driver	DC 12V	3.6W	3x250	2m lead with mini connector	
CL07E	1 x LED spot light	DC 12V	1.8W	100	2m lead with mini connector	
CL07Ex3	3 x LED spot light with driver	DC 12V	1.8W	3 x 100	2m lead with mini connector	
CL07D	1 x LED spot light	DC 12V	3.6W	190	2m lead with mini connector	
CL07D	1 x LED spot light	DC 24V	3.6W	200	2m lead with mini connector	
CL07Dx3	3 x LED spot light with driver	DC 12V	3.6W	3x190	2m lead with mini connector	



CL07S

SURFACE MOUNTED WITH SPACER



MODEL NO.	DESCRIPTION	LIGHT CABLE
CL07S	1 x LED spot light	2m lead with mini connector
CL07Sx3	3 x LED spot light with driver	2m lead with mini connector

CL07SL

SURFACE MOUNTED WITH ANGLED SPACER C/W SWITCH OR W/O SWITCH



MODEL NO.	DESCRIPTION	LIGHT CABLE
CL07SL	1 x LED spot light (w/o switch)	2m lead with mini connector
CL07SLS	1 x LED spot light (with switch)	2m lead with mini connector
CL07SLx3	3 x LED spot light with driver	2m lead with mini connector

CL07T

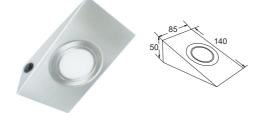
STAINLESS STEEL TRIANGLE SHAPED C/W SWITCH OR W/O SWITCH



MODEL NO.	DESCRIPTION	LIGHT CABLE
CL07T	1 x LED spot light (w/o switch)	2m lead with mini connector
CL07TS	1 x LED spot light (with switch)	2m lead with mini connector
CL07Tx3	3 x LED spot light with driver	2m lead with mini connector

CL07W

STAINLESS STEEL WEDGE SHAPED C/W SWITCH OR W/O SWITCH



MODEL NO.	DESCRIPTION	LIGHT CABLE
CL07W	1 x LED spot light (w/o switch)	2m lead with mini connector
CL07WS	1 x LED spot light (with switch)	2m lead with mini connector
CL07Wx3	3 x LED spot light with driver	2m lead with mini connector







CL02R

RECESSED 24 x LED SPOT LIGHT



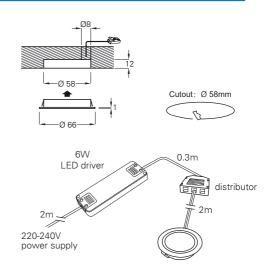
GENERAL FEATURES

- For recess mounting
- Light Source: 24 pcs. SMD 3528 LED
- High lumen output with optical lensMaterial: anodized aluminium ring with
- prismatic coverFinish: satin nickel / polished chrome / aluminum brushed
- LED drivers:constant voltage type
- Average lifespan: 25000hrs

ELECTRICAL AND PHOTOMETRIC CHARACTERISTICS

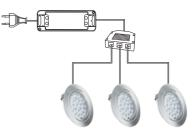
- Input voltage: DC 12V/24V
- Lumen: 100LM
- CRI: 80
- Beam angle: 120°
- Power: 1.8W
- Color temperature: 3000K/4000K/6500K
- Energy efficiency class: E





SPECIFICATIONS

MODEL NO.	DESCRIPTION	LIGHT CABLE
CL02R	1 x LED spot light	2m lead with mini connector
CL02Rx3	3 x LED spot light with driver	2m lead with mini connector



CL02S

SURFACE MOUNTED WITH SPACER



MODEL NO.	DESCRIPTION	LIGHT CABLE
CL02S	1 x LED spot light	2m lead with mini connector
CL02Sx3	3 x LED spot light with driver	2m lead with mini connector

CL02SL

SURFACE MOUNTED WITH ANGLED SPACER C/W SWITCH OR W/O SWITCH

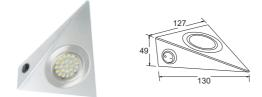




MODEL NO.	DESCRIPTION	LIGHT CABLE
CL02SL	1 x LED spot light (w/o switch)	2m lead with mini connector
CL02SLS	1 x LED spot light (with switch)	2m lead with mini connector
CL02SLx3	3 x LED spot light with driver	2m lead with mini connector

CL02T

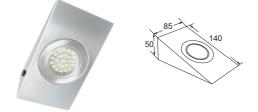
STAINLESS STEEL TRIANGLE SHAPED C/W SWITCH OR W/O SWITCH



MODEL NO.	DESCRIPTION	LIGHT CABLE
CL02T	1 x LED spot light (w/o switch)	2m lead with mini connector
CL02TS	1 x LED spot light (with switch)	2m lead with mini connector
CL02Tx3	3 x LED spot light with driver	2m lead with mini connector

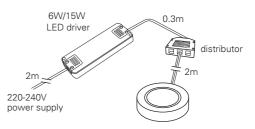
CL02W

STAINLESS STEEL WEDGE SHAPED C/W SWITCH OR W/O SWITCH



MODEL NO.	DESCRIPTION	LIGHT CABLE
CL02W	1 x LED spot light (w/o switch)	2m lead with mini connector
CL02WS	1 x LED spot light (with switch)	2m lead with mini connector
CL02Wx3	3 x LED spot light with driver	2m lead with mini connector





CL08R

RECESSED COB LED SPOT LIGHT HIGH LUMEN OUTPUT WITH LENS MATERIAL: ALUMINIUM





similar to halogen spot angle

GENERAL FEATURES

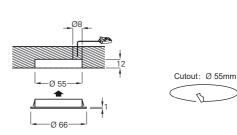
- For recessed mounting-screw fixing
- Light source: COB LED, which provides enhanced efficiency, a higher light output and a more uniform appearance
- This fitting has a 60° emitting angle
- Finish: satin nickel / polished chrome / aluminum brush
- LED drivers: constant voltage type
- Average lifespan: 25000hrs

ELECTRICAL AND PHOTOMETRIC CHARACTERISTICS

- Input voltage: DC 12V/24V
- Lumen: 280LM
- CRI: 80
- Beam angle: 60°
- Power: 3.6W
- Color temperature: 3000K/4000K/6500K
- Energy efficiency class: E



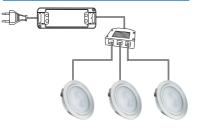






SPECIFICATIONS

MODEL NO. DESCRIPTION		LIGHT CABLE		
CL08R	1 x COB LED spot light	2m lead with mini connector		
CL08Rx3	3 x COB LED spot light with driver	2m lead with mini connector		



CL08S

SURFACE MOUNTED WITH SPACER



MODEL NO.	DESCRIPTION	LIGHT CABLE
CL08S	1 x COB LED spot light	2m lead with mini connector
CL08Sx3	3 x COB LED spot light with driver	2m lead with mini connector

CL08SL

SURFACE MOUNTED WITH ANGLED SPACER C/W SWITCH OR W/O SWITCH

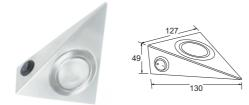




MODEL NO.	DESCRIPTION	LIGHT CABLE
CL08SL	1 x COB LED spot light (w/o switch)	2m lead with mini connector
CL08SLS	1 x COB LED spot light (with switch)	2m lead with mini connector
CL08SLx3	3 x COB LED spot light with driver	2m lead with mini connector

CL08T

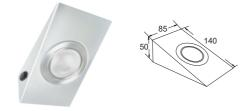
STAINLESS STEEL TRIANGLE SHAPED C/W SWITCH OR W/O SWITCH



MODEL NO.	DESCRIPTION	LIGHT CABLE
CL08T	1 x COB LED spot light (w/o switch)	2m lead with mini connector
CL08TS	1 x COB LED spot light (with switch)	2m lead with mini connector
CL08Tx3	3 x COB LED spot light with driver	2m lead with mini connector

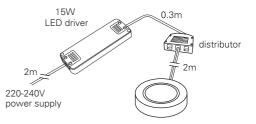
CL08W

STAINLESS STEEL WEDGE SHAPED C/W SWITCH OR W/O SWITCH



MODEL NO.	DESCRIPTION	LIGHT CABLE
CL08W	1 x COB LED spot light (w/o switch)	2m lead with mini connector
CL08WS	1 x COB LED spot light (with switch)	2m lead with mini connector
CL08Wx3	3 x COB LED spot light with driver	2m lead with mini connector



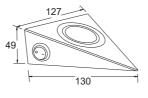


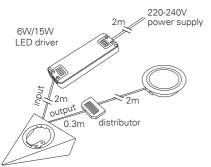
SNT'LUX

CL08TS

STAINLESS STEEL TRIANGLE LIGHT WITH MANUAL SWITCH (WITH MASTER-SLAVE FUNCTION)









GENERAL FEATURES

- Manual switch
- Triditional and affordable

GENERAL FEATURES

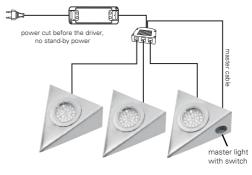
- Master-slave system
- Each light comes with 2m cable
- Includes 1 x 6 way distributor
- Includes 1 x 6W/15W LED driver
- High lumen output with optical lens
- Material: stainless steel housing
- Finish: satin nickel
- Average lifespan: 25000hrs

SPOT LIGHTS

OPTIONAL SWITCH

- Without switch
- Touch switch
- Movement sensor switch
- With manual switch

STAINLESS STEEL TRIANGLE LIGHT KIT WITH MASTER-SLAVE SWITCHING FUNCTION



SPECIFICATIONS

12V

MODEL NO.	DESCRIPTION	VOLT.	WATT	LEDs	LUMEN	3PCS. PACK MODEL NO.
CL02TS	1x manual switch triangle light	12/24	1.8	24	100	CL02TSx3
CL07TS	1x manual switch triangle light	12/24	3.6	24	240	CL07TSx3
CL08TS	1x manual switch triangle light	12/24	3.6	COB	250	CL08TSx3

LOW VOLTAGE SPOT LIGHTING

CL07TC

3 POLE SWITCH TRIANGLE LIGHT COLOR CONTROL



GENERAL FEATURES

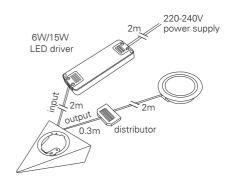
- For surface mounting with screw fixing
- 2 core wire color control solution
- Light source: 2x24 pcs. 2835 LED dual chip
- High lumen output, homogenous light
- No visible LED dots
- Material: stainless steel
- Finish: stain nickel
- LED drivers: constant voltage type
- Average lifespan: 25000hrs

ELECTRICAL AND PHOTOMETRIC CHARACTERISTICS

- Input voltage: DC 12V/24V
- Lumen: 180LM
- CRI: 85
- Beam angle: 180°
- Power: 3.6W
- Color temperature: 3000-6000K
- Energy efficiency class: E

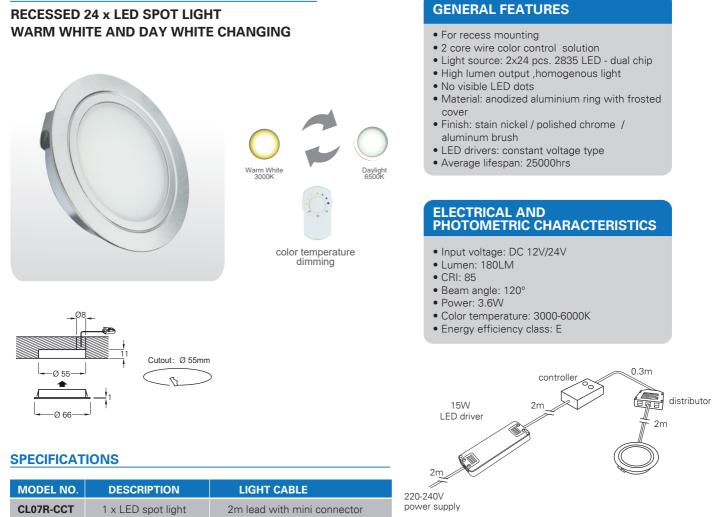
MODEL NO. DESCRIPTION		LIGHT CABLE		
CL07TC	1 x LED triangle light	2m lead with mini connector		

180° 24V 12V	Kitchen	Bedroom	Display	IP20
--------------	---------	---------	---------	------



SNT'LUX

CL07R-CCT



DIFFERENT OPTIONAL MOUNTING RINGS



0

CL07S-CCT

CL07T-CCT







CL15 / CL16 / CL18 / CL19

UNDER CABINET LIGHT ALUMINUM BRUSHED WITH SWITCH (WITH MASTER-SLAVE FUNCTION)



GENERAL FEATURES

- For surface mounting, screw fixing.
- Slim design, aluminum brushed effect
- DIY type LED connection system, easy installation
- High lumen output, homogenous light
- Frosted cover, no visible LED dots
- Aluminum housing, better for heat emission.
- Finish: aluminum brushed/ black anodized
- LED driver: constant voltage type
- Average lifespan: 25000hrs

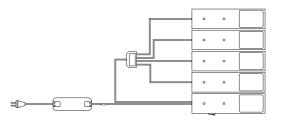
ELECTRICAL AND PHOTOMETRIC CHARACTERISTICS

- Input voltage: DC 12/24V
- CRI: 90
- Angle: 120°
- Color temperature: 3000K/4000K/6500K
- Energy efficiency class: E

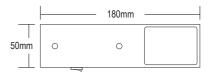




DIY EASY TO CONNECT



10mm 🗖 🗖



slim design 10mm

MODEL NO.	DESCRIPTION	VOLT.	WATT	LUMEN	CONNECTION CABLE
CL15	3 x under cabinet light set with switch	12/24	3x5	400x3	$2m 2 \times 0.34mm^2$ input cable and LED mini connector
CL16	5 x under cabinet light set with switch	12/24	5x5	400×5	$2m 2 \times 0.34mm^2$ input cable and LED mini connector
CL19	under cabinet light set with switch	12/24	5	400	$2m 2 \times 0.34mm^2$ input cable and LED mini connector
CL20	under cabinet light set without switch	12/24	5	400	2m 2 x 0.34mm ² input cable and LED mini connector

SNT'LUX

UNDER CABINET LIGHT

SOLID PROFILE WITH IR SWITCH(ON/OFF,DIM,CCT)



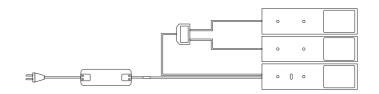
GENERAL FEATURES

- For surface mounting, screw fixing.
- Slim design, aluminum brushed effect
- DIY type LED connection system, easy installation
- Easy to dim, color change and switch lights via hand-waving, touchless switching for kitchen lighting
- High lumen output, homogenous light
- Frosted cover, no visible LED dots, side glowing optional
- Aluminum solid housing, better for heat emission.
- Finish: aluminum brushed/black/white anodized
- LED driver: constant voltage type
- Average lifespan: 25000hrs

ELECTRICAL AND PHOTOMETRIC CHARACTERISTICS

- Input: DC 12/24V
- Power: 5W
- Lumen: 400lm
- CRI:90
- Angle:120°
- Input voltage: DC 12/24V
- Detection range: 0-50mm
- Color temperature: 3000K/4000K/6000K
- Energy efficiency class:E

DIY EASY TO CONNECT



4.5mm 🗀

70mm

0

slim design 4.5mm

190mm

 \bigcirc

MODEL NO.	DESCRIPTION	FINISH
CL17S	with IR switch, DIM + ON/OFF	brushed
CL18B	w/o switch, dimmable	black anodized
CL22W	set(1+2), DIM + ON/OFF	white
CL23S	set(1+4), DIM + ON/OFF	brushed
CL27S	with IR switch, DIM + ON/OFF + CCT	brushed
CL30B	w/o switch, dimmable	black anodized
CL28W	tunable white set(1+2), DIM + ON/OFF + CCT	white
CL29S	tunable white set(1+4), DIM + ON/OFF + CCT	brushed



Intertek 🔁 (E SAA ErP RoHS 🔻 🗆 🔮 🖤

CL21/CL24/CL25/CL26

UNDER CABINET PANEL LIGHT ALUMINUM BRUSHED WITH IR SWITCH (CCT, DIM, ON/OFF FUNCTION)

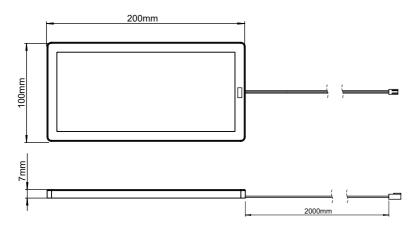


GENERAL FEATURES

- For surface mounting, screw fixing.
- CCT, DIM, ON/OFF function via IR switch
- Slim design, aluminum brushed effect,
- black or white available
- Magnet points fixing for aluminum frame
 Frosted cover, no side glowing, no visible dots
- homogenous light, high lumen output
 DIY type LED connection system, easy installation
- LED driver: constant voltage type
- Average lifespan: 25000hrs

ELECTRICAL AND PHOTOMETRIC CHARACTERISTICS

- Input voltage: DC 12V 24V
- CRI: 90
- Angle: 120°
- Power: 5W
- Lumen: 300Lm
- Color temperature: 3000K/4000K/6500K
- Energy efficiency class: E



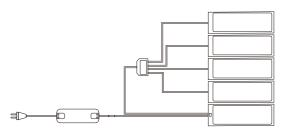
slim design 7mm

DESCRIPTION

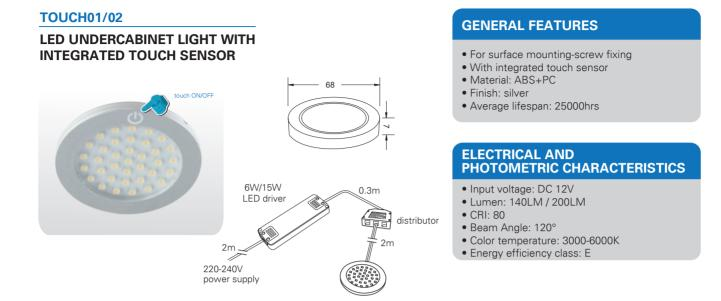
MODEL NO.	DESCRIPTION
CL21	under cabinet panel light with IR switch
CL24	1+2 master-slave set, incl. 20W LED driver
CL25	1+4 master-slave set, incl. 30W LED driver
CL26	under cabinet panel light w/o IR switch



DIY EASY TO CONNECT



SNT'LUX



IR01-12/IR01-21

LED UNDERCABINET WITH INTEGRATED IR SENSOR



GENERAL FEATURES

- For surface mounting-screw fixing
- Adjustable IR sensor detection distance
- Material: ABS+PC
- Finish: silver
- Average lifespan: 25000hrs

- Input voltage: DC 12V
- Lumen: 90LM / 120LM
- CRI: 80
- PIR detection range: 120° max.1000mm
- Color temperature: 3000-6000K
- Energy efficiency class: E

SPECIFICA	TIONS				
MODEL NO.	VOLT.	WATT	LUMEN	LED TYPE	LIGHT CABLE
TOUCH01	DC 12V	2W	140	24x2835LED	2m lead with mini connector
TOUCH02	DC 12V	ЗW	200	36x2835LED	2m lead with mini connector
IR01-12	DC 12V	0.6W	90	12x3528LED	2m lead with mini connector
IR01-21	DC 12V	1.5W	120	21x3528LED	2m lead with mini connector
120°	Kitchen	Bedroo	room	Display IP20	

LOW VOLTAGE SPOT LIGHTING

IR03

RECESSED LED SPOT LIGHT INTEGRATED IR SENSOR



IR04

STAINLESS STEEL LED TRIANGLE LIGHT INTEGRATED IR SENSOR

GENERAL FEATURES

- For recess & surface mounting
- Light source: 12pcs. SMD 2835 LED
- Non-touch IR sensor switch, ON/OFF via one hand-wave, long-stay for dimming
- IR sensor detection range: 5-10cm, prevent unwanted movements be detected.
- No visiable LED dots, homogenous light
- Material: anodized aluminium ring with forsted cover
- Finish: satin nickel / polished chrome / aluminum brushed
- LED driver: constant voltage type
- Average lifespan: 25000hrs

ELECTRICAL AND PHOTOMETRIC CHARACTERISTICS

- Input voltage: DC 12V
- Lumen: 80Lm
- CRI: 80
- Angle: 120°
- Power: 1.5W
- Color temperature: 3000K/4000K/6500K
- Energy efficiency class: E

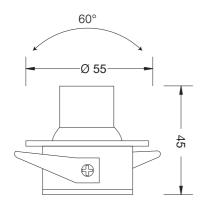


MODEL NO.	DESCRIPTION	LIGHT CABLE	
IR03	1 x LED spot light	2m lead with mini connector	
IR04	1 x LED triangle light	2m lead with mini connector	
120° 2	AV 12V Kitchen	Living room	

CB02

RECESSED COB LED SPOT LIGHT WITH SWIVELLING LIGHT HEAD







GENERAL FEATURES

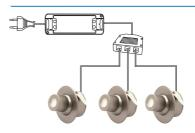
- For recess mounting
- Light source: COB LED
- Swivels by 60° to the right / left, rotates through 360°
- Material: anodized aluminum ring with frosted cover
- Finish: aluminum painting
- LED driver: constant voltage type
- Average lifespan: 25000hrs

ELECTRICAL AND PHOTOMETRIC CHARACTERISTICS

- Input voltage: DC 12V/24V
- Lumen: 100Lm
- CRI: 80
- Angle: 60°
- Power: 2W
- Color temperature: 3000K/4000K/6500K
- Energy efficiency class: E

SPECIFICATIONS

MODEL NO.	DESCRIPTION	WATT	LUMEN	LIGHT CABLE
CB02	1 x LED spot light	2W	100	2m lead with mini connector
120° 24	V 12V		Living room	

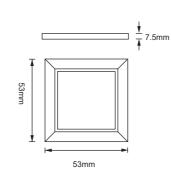


LOW VOLTAGE SPOT LIGHTING

CB03

SQUARE SURFACE MOUNTED SPOT LIGHT FROSTED COVER





GENERAL FEATURES

- For surface mounting
- Light source: 16xSMD 3528 LED
- Material: ABS , frosted cover
- Finish: chrome / aluminum coating
- LED driver: constant voltage type
- Average lifespan: 25000hrs

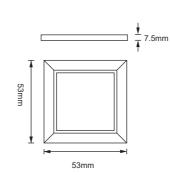
ELECTRICAL AND PHOTOMETRIC CHARACTERISTICS

- Input voltage: DC 12V/24V
- Lumen: 130Lm
- CRI: 80
- Angle: 120°
- Power: 1.5W
- Color temperature: 3000K/4000K/6500K
- Energy efficiency class: E

CB04

SQUARE SURFACE MOUNTED SPOT LIGHT CLEAR COVER





GENERAL FEATURES

- Surface mounting
- Light source: 16pcs. SMD 3528 LED
- Material: ABS , clear cover
- Finish: chrome / aluminum coating
- LED driver: constant voltage type
- Average lifespan: 25000hrs

ELECTRICAL AND PHOTOMETRIC CHARACTERISTICS

- Input voltage: DC 12V/24V
- Lumen: 150Lm
- CRI: 80
- Angle: 120°
- Power: 1.5WColor temperature: 3000K/4000K/6500K
- Energy efficiency class: E

MODEL NO.	DESCRIPTION	WATT	LUMEN	LIGHT CABLE
CB03	1 x LED spot light	1.5W	130	2m lead with mini connector
CB04	1 x LED spot light	1.5W	150	2m lead with mini connector
120°	Kitchen	Bedroom	Living room	IP20





LV06D

LOW VOLTAGE COB SPOT LIGHT









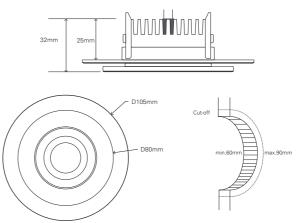
SPECIFICATIONS

MODEL NO.	BEZEL	VOLT.	WATT	LUMEN	LIGHT CABLE
LV06D	Round	27-42V	8W	600	2m lead with fast connector

GENERAL FEATURES


- For recessed mounting, extremely simple connection system
- Two spring clips enclosed, the electrician can simply change them via screw drivers for fitting the wide range of cut-off diameters (60-90mm) and tight ceiling / cabinet ceilings heights.
- High lumen output, homogenous light COB Technology, high lumen output, homogenous light
- Material: aluminum casting
- Finish: aluminum brushed, white, black
- Protection class: IP44
- Average lifespan: 50000hrs

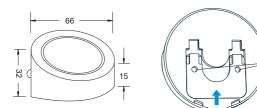
- Input voltage: 27V-42V DC 180mA
- Lumen: 600Lm
- Power: 8W
- Dimmable: yes
- CRI: 90
- Angle: 120°
- Color temperature: 3000K/4000K/6500K
- Energy efficiency class: E



PIR06

RECHARGEABLE ANGLED LED SPOT LIGHT PIR 3.7V 500MA 60LM

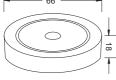


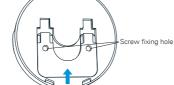


PIR07

RECHARGEABLE LED SPOT LIGHT PIR 3.7V 500MA 60LM







GENERAL FEATURES

- For angled surface mounting-with fixing holder , easy installation and dismantle
- With an integrated PIR sensor
- Energy-saving
- Contains a rechargeable Lithium-ion battery. No electrical installation required
- Rechargeable via a pluggable USB charger as option
- Additional ON/OFF/AUTO switch for optional use
- Housing color option: black and silver

ELECTRICAL AND PHOTOMETRIC CHARACTERISTICS

- Lithium-ion battery: 3.7V 500mAh
- Input port : 5V Micro USB
- Lumen: 60Lm
- Working time: 60s±5s
- CRI: 80

Screw fixina hole

- Angle: 120°
- Detection range: 2-5m
- Power: 1W
- Color temperature: 3000K/4000K/6500K
- Energy efficiency class: E

GENERAL FEATURES

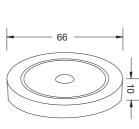
- For surface mounting-with fixing holder, easy installation and dismantle
- With an integrated PIR sensor
- Energy-saving
- Contains a rechargeable Lithium-ion battery. No electrical installation required
- Rechargeable via a pluggable USB charger as option
- Additional ON/OFF/AUTO switch for optional use
- Housing color option: black and silver

- Lithium-ion battery: 3.7V 500mAh
- Input port : 5V Micro USB
- Lumen: 60Lm
- Working time: 60s±5s
- CRI: 80
- Angle: 120°
 - Detection range: 2-5m
 - Power: 1W
 - Color temperature: 3000K/4000K/6500K
 - Energy efficiency class: E

PIR08

LED UNDER CABINET LIGHT WITH PIR SENSOR







PIR09

BATTERY OPERATED UNDER CABINET LIGHT WITH MOTION + BRIGHTNESS SENSOR



GENERAL FEATURES

- For surface mounting-screw fixing
- With an integrated PIR sensor
- Energy-saving
- Material: PC
- Finish: silver
- LED drivers: constant voltage type
- Average lifespan: 25000hrs


ELECTRICAL AND PHOTOMETRIC CHARACTERISTICS

- Input voltage: DC 12V
- Lumen: 120Lm
- Working time: 60s±5s
- CRI: 80
- Angle: 120°
- Detection range: 0-5m
- Power: 2W
- Color temperature: 3000K/4000K/6500K
- Energy efficiency class: E

GENERAL FEATURES

- For surface mounting-with fixing holder , easy installation and dismantle
- With an integrated PIR and CDS sensor : the light will only light up in a dark environment, regardless if people walk by or not.Energy-saving solution
- 3X AA battery operated. No electrical installation required
- Big emittion angle, homogenous light
- ON/OFF/AUTO switch for optional use
- Housing color option: white, black and silver

- Battery: AA1.5V x 3PCS (not included)
- Input Voltage : 4.5V
- Lumen: 50Lm
- Working time: 60s±5s each detected movement
- AUTO-OFF : 1 minute if no movement detected • CRI: 80
- Detection Angle: 100°-120°
- Detection range: 3-5m
- Power: 1W
- Color temperature: 3000K/4000K/6500K
- Energy efficiency class: E



HIGH VOLTAGE SPOT LIGHTING




HIGH VOLTAGE SPOT LIGHTING

SNT'LUX

HV02R

MAINS RECESSED LED SPOT LIGHT HIGH LUMEN OUTPUT WITH DIFFUSER INVISIBLE LED DOTS



same size as CL02R / CL07R

HV02D

MAINS RECESSED LED SPOT LIGHT HIGH LUMEN OUTPUT WITH DIFFUSER INVISIBLE LED DOTS, DIMMABLE

GENERAL FEATURES

- For recessed mounting extremely simple connection system
- Light source: 24 pcs. SMD 2835 LED
- High lumen output, homogenous light
- No visible LED dots
- Material: plastic housing with frost cover
- Finish: satin nickel / polished chrome /
- aluminum brushedLED driver not required
- Average lifespan: 50000hrs

ELECTRICAL AND PHOTOMETRIC CHARACTERISTICS

- Input voltage: AC 220-240V
- Lumen: 190Lm(HV02R) / 180Lm(HV02D-3000K) /200Lm(HV02D-4000K)

ncfic

Cutout: 55mm

- CRI: 80
- Angle: 120°
- Power: 3W
- Color temperature: 3000K/4000K/6500K

HV-2D06

DIY KIT

• Energy efficiency class: E

Ø 55

Ø 66

Ø10





same size as CL02R / CL07R



SPECIFICATIONS

MODEL NO.	VOLT.	WATT	LUMEN	LIGHT CABLE
HV02R/HV02D	220-240	ЗW	190	2m lead with HV connector
HV02R/HV02Dx3	220-240	3Wx3	190x3	2m lead with 6 way distributor

DIFFERENT OPTIONAL MOUNTING RINGS









0

HV02W



HV02SL

HV



HV03R

MAIN RECESSED LED SPOT LIGHT **HIGH LUMEN OUTPUT WITH DIFFUSER INVISIBLE LED DOTS**



super slim at 11.5mm only

HV03D

MAINS RECESSED LED SPOT LIGHT **HIGH LUMEN OUTPUT WITH DIFFUSER INVISIBLE LED DOTS, DIMMABLE**



same size as CL13R



SPECIFICATIONS

MODEL NO.	VOLT.	WATT	LUMEN	LIGHT CABLE
HV03R/HV03D	220-240	5W	350	2m lead with HV connector
HV03R/HV03Dx3	220-240	5Wx3	350x3	2m lead with 6 way distributor

DIFFERENT OPTIONAL MOUNTING RINGS



HV03S



HV03SI

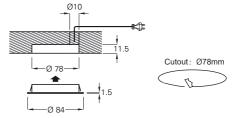


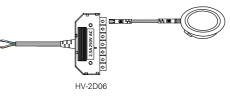
GENERAL FEATURES
• For recessed mounting extremely simple

- connection system
- Light source: 74pcs. SMD 2835 LED
- High lumen output, homogenous light
- No visible LED dots
- Material: plastic housing with frost cover
- Finish: satin nickel / polished chrome /
- aluminum brushed
- LED driver not required • Average lifespan: 50000hrs

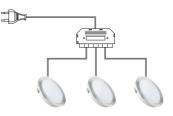
ELECTRICAL AND PHOTOMETRIC CHARACTERISTICS

- Input voltage: AC 220-240V
- Lumen: 350Lm(HV03R) / 260Lm(HV03D)
- CRI: >80
- Angle: 120°
- Power: 5W(HV03R) / 5.5W(HV03D)
- Color temperature: 3000K/4000K/6500K
- Energy efficiency class: E





DIY KIT



Dimmable

HV03T

HV03W

HV05R

MAIN RECESSED LED SPOT LIGHT HIGH LUMEN OUTPUT WITH DIFFUSER INVISIBLE LED DOTS



super slim at 11.5mm only

HV05D

MAINS RECESSED LED SPOT LIGHT HIGH LUMEN OUTPUT WITH DIFFUSER INVISIBLE LED DOTS, DIMMABLE



SPECIFICATIONS

MODEL NO.	VOLT.	WATT	LUMEN	LIGHT CABLE
HV05R/HV05D	220-240	4.5W	260	2m lead with HV connector
HV05R/HV05Dx3	220-240	4.5Wx3	260x3	2m lead with 6 way distributor

DIFFERENT OPTIONAL MOUNTING RINGS





HV05S





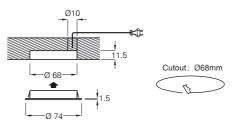
HV05T

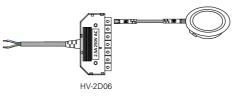


- For recessed mounting extremely simple connection system
- Surface mounting ring optional
- Light source: 71pcs. SMD 2835 LED
- High lumen output, homogenous light
- No visible LED dots
- Material: plastic housing with frost cover
- Finish: satin nickel / polished chrome / aluminum brushed
- LED driver not required
- Average lifespan: 50000hrs

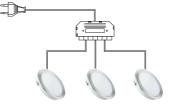
ELECTRICAL AND PHOTOMETRIC CHARACTERISTICS

- Input voltage: AC 220-240V
- Lumen: 260Lm(HV05R) / 230Lm(HV05D)
- CRI: >80
- Angle: 120°
- Power: 4.5W
- Color temperature: 3000K/4000K/6500K
- Energy efficiency class: E












HV05W



HIGH VOLTAGE SPOT LIGHTING

HV06D -1/ HV06D -2

HIGH VOLTAGE DIMMABLE SPOT LIGHT



HV06D -1

HV06D -2







SPECIFICATIONS

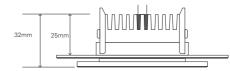
MODEL NO.	BEZEL	VOLT.	WATT	LUMEN	LIGHT CABLE
HV06D -1	Round	230-250	6W	400	2m lead with HV connector
HV06D -2	Square	230-250	6W	400	2m lead with HV connector

GENERAL FEATURES

- For recessed mounting, extremely simple connection system
- Two spring clips enclosed, the electrician can simply change them via screw drivers for fitting the wide range of cut-off diameters (60-90mm) and tight ceiling / cabinet ceilings heights.
- High lumen output, homogenous light
- No visible LED dots, side glowing
- Material: aluminum casting
- Finish: aluminum brushed, white, black
- Protection class: IP44
- LED driver not required
- Average lifespan: 50000hrs

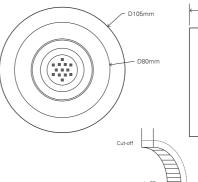
ELECTRICAL AND PHOTOMETRIC CHARACTERISTICS

- Input voltage: AC 230-250V
- Lumen: 400Lm
- Power: 6W
- Dimmable: yes
- CRI: 90
- Angle: 120°
- Color temperature: 3000K/4000K/6500K
- Energy efficiency class: E



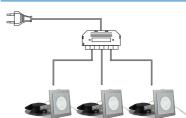
100mm

75mm





DIY KIT



HV08R

HIGH VOLTAGE RECESSED ROTATABLE SPOTLIGHT



GENERAL FEATURES

- High lumen output
- LED driver not required
- Swivelable and rotatable
- Material: iron sheet
- Finish: satin nickel / black / white
- With 15cm cable
- Average lifespan: 50000hrs
- CE, RoHS, IP23

ELECTRICAL AND PHOTOMETRIC CHARACTERISTICS

- Input voltage: AC 220-240V
- Lumen: 240Lm
- CRI: >80
- Angle: 120°

15° Rotate

- Power: 4W
- Non-dimmable
- Color temperature: 3000K/4000K/6000K
- Energy efficiency class: E



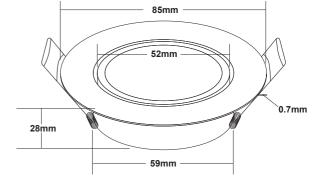


Image: space space

MODEL NO.	VOLT.	WATT	LUMEN	LIGHT CABLE
HV08R	220-240	4W	240	15cm lead with HV connector



PANEL AND STRIP LIGHTING

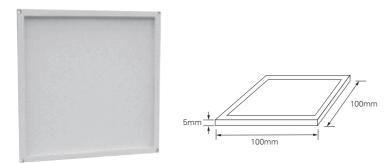


HIGH VOLTAGE SPOT LIGHTING

SNT'LUX

PV100/P100

PV100 VARIABLE MINI PANEL LIGHT P100 SINGLE COLOUR MINI PANEL LIGHT



GENERAL FEATURES

- Ultra thin panel LED light, 8mm only
- Side glowing
- Homogeneous light output
- For surface mounting-screw fixing
- Material: translucent plastic
- Average lifespan: 50000hrs

ELECTRICAL AND PHOTOMETRIC CHARACTERISTICS

- Input voltage: DC12V / 24V constant voltage
- Lumen: 250Lm
- CRI: 80
- Diffuser
- Power: 5W
- Color temperature: 3000K 6000K
- Energy efficiency class: E



SATIN NICKEL / CHROME / WHITE PAINTED METAL FRAME

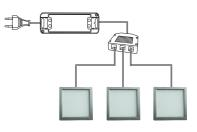


DECORATION METAL FRAME WITH BRUSHED SATIN NICKEL FINISH TO COVER THE SCREW HOLES

SPECIFICATIONSMODEL NO.DESCRIPTIONPRODUCT SIZEVOLT.WATTLUMENP100single colour mini
panel light100×100×5mm12/245W250



DIY KIT

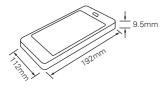


PANEL AND STRIP LIGHTING

LPAD-IR

LED PANEL LIGHT WITH IR SENSOR IPAD SHAPE





LPAD-PIR

LED PANEL LIGHT IPAD SHAPE



GENERAL FEATURES

- For surface mounting-screw fixing
- Light source: 36pcs. SMD 2835 LED
- Homogeneous illumination, big lighting area
 Non-touch IR sensor switch, ON/OFF via one
- hand-wave, long-stay for dimmingIR sensor detection range: 5-10cm, prevent
- unwanted movements be detected • Master-slave system available
- Material: metal+ABS with frosted diffuser
- Finish: silver
- LED driver: constant voltage type
- Average lifespan: 25000hrs

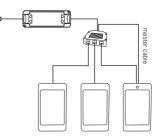
ELECTRICAL AND PHOTOMETRIC CHARACTERISTICS

- Input voltage: DC 12/24V
- Lumen: 400-450Lm
- CRI: 80
- Angle: 120°
- Power: 6W
- Color temperature: 3000K/4000K/6500K
- Energy efficiency class: E


ELECTRICAL AND PHOTOMETRIC CHARACTERISTICS

- Detection range:2.5m
- Working time: 30sec.

MASTER-SLAVE SYSTEM



MODEL NO.	DESCRIPTION	LIGHT CABLE
LPAD-IR	1 x LED panel light	2m lead with mini connector
LPAD	1 x LED panel light	2m lead with mini connector
LPAD-3MS	3 x LED spot light-master slave	2m lead with mini connector
LPAD-PIR	3 x LED spot light-master slave	2m lead with mini connector
120° 24	Kitchen 12V	



ST07

T5 LED LINKABLE STRIP LIGHT

GENERAL FEATURESS

- Super brillant and low energy consumption
- Strip light with intergral switch
- For surface mounting
- With 1.5m mains lead
- With 0.15m interconnecting lead
- Material: anodized aluminium with diffuser
- Average lifespan: 35000hrs

ELECTRICAL AND PHOTOMETRIC CHARACTERISTICS

- Input voltage: AC 100-240V 50/60Hz
- Lumen: 100Lm/W
- CRI: 80
- Diffuser
- Color temperature: 3000K/4000K/6500K
- Energy efficiency class: E

diffuser 100-240V	$\begin{array}{c c} \hline \\ \\ \hline \\ \\ \hline \\$
-------------------	---

T5 LINK LEAD



switch

REWIREABLE CONNECTOR



CORNER CONNECTOR

LINK LEAD		CONNE	CONNECTOR			CONNECTOR		
T5LL250	250mm link lead	T5RV	VP	Rewireable plug		T5CC	Corner connector	
T5LL500	500mm link lead	T5RV	VS	Rewireable socket				
T5LL1000	1000mm link lead							

MODEL NO.	OPERATING VOLT.	THE POWER OF THE WHOLE LIGHT	LED WATT	EQUIVALENT CFL LIGHT	PF	PRODUCT SIZE	QTY OF LEDS	LED TYPE	LUMEN OUTPUT
ST07-6	220-240V 50-60Hz	4W	ЗW	6W	0.5	222x23x37	18	SMD 2835	360
ST07-8	220-240V 50-60Hz	6.4W	5.4W	8W	0.5	296x23x37	30	SMD 2835	500
ST07-13	220-240V 50-60Hz	9.5W	8.6W	13W	0.5	525x23x37	48	SMD 2835	800
ST07-21	220-240V 50-60Hz	17W	15.1W	21W	0.5	904x23x37	84	SMD 2835	1500
ST07-28	220-240V 50-60Hz	19.5W	17.3W	28W	0.5	1157x23x37	86	SMD 2835	1920

GENERAL FEATURESS

ST09


T5 TRIPLE COLOR TEMPERATURE LINKABLE STRIP LIGHT



MODEL NO.	OPERATING VOLT.	THE POWER OF THE WHOLE LIGHT	Beam Angel	Lumen	PRODUCT SIZE	Max.connection Qty
ST09/280	220-240V 50Hz	4W	105°	3000K-300Lm 4000K-380Lm 5000K-300Lm	280x23x36	55pcs
ST09/540	220-240V 50Hz	9W	105°	3000K-750Lm 4000K-800Lm 5000K-750Lm	540x23x36	25pcs
ST09/840	220-240V 50Hz	13W	105°	3000K-1050Lm 4000K-1200Lm 5000K-1050Lm	840x23x36	17pcs
ST09/1140	220-240V 50Hz	18W	105°	3000K-1550Lm 4000K-1600Lm 5000K-1550Lm	1140x23x36	12pcs
ST09/1440	220-240V 50Hz	24W	105°	3000K-1800Lm 4000K-2000Lm 5000K-1800Lm	1440x23x36	10pcs

PANEL AND STRIP LIGHTING

SNT'LUX



MODEL NO.	FUNCTION	POWER	LUMEN	PRODUCT SIZE
ST10-10W	ON/OFF/Dimming	10W	600Lm	547x22x62mm
ST10-18W	ON/OFF/Dimming	18W	1000Lm	896x22x67mm
ST10-10C	ON/OFF/Dimming/CCT	10W	800Lm	547x22x62mm
ST10-18C	ON/OFF/Dimming/CCT	18W	1550Lm	896x22x67mm



Intertek CSAA ErP RoHS 🔻 🗆 🔮 🖤

PANEL AND STRIP LIGHTING



GENERAL FEATURESS

- For surface mounting-screw fixing
- The 30cm flexible arm makes it simple to adjust the position of the light.
- The fitting has a small push switch on the end of the light head, making it simple to switch the light on/off as required.
- Light source: SMD LED
- Material: steel
- Finish: satin nickel
- LED driver: constant voltage type
- Average lifespan: 25000hrs

ELECTRICAL AND PHOTOMETRIC CHARACTERISTICS

- Input voltage: DC 12V
- Lumen:120Lm
- CRI: 80
- Angle: 120°
- Power: 2.5W
- Color temperature: 3000K/4000K/6500K
- Energy efficiency class: E



Ø22mm 17mm 95mm 125mm 560mm Screw holes Ø50mm Ø50mm

42 mm

MODEL NO.	VOLT.	WATT	LUMEN	LIGHTENING CABLE
BL01	DC12V	2.5W	120	2m 2x0.75mm2 cable with LV connector
BL01x2	DC12V	2.5Wx2	120×2	2m 2x0.75mm2 cable with LV connector + plug in LED driver

PANEL AND STRIP LIGHTING

BL03

TOUCH SWITCH WITH 3 LEVELS BRIGHTNESS ADJUSTABLE



GENERAL FEATURESS

- Touch Switch with 3 Levels Brightness Adjustable - Low is ideal as a night light plug in your bed beside, Medium is right for using as a laptop lamp, High level is suitable for reading or studying.
- Eye Protection Soft Light- Eye protected non-flickering led beads soft light is ideal for your reading.
- 360 Degrees Rotating Flexible Metal Bellow with Silicone Cover - Adjust the height and angle which is the most suitable for you.
- Portable USB Powered This compact usb lamp is compatible for all usb ports. power bank, usb charger, laptop usb port, mobile phone adapter, car usb, etc

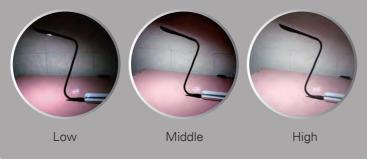
ELECTRICAL AND PHOTOMETRIC CHARACTERISTICS

- Function:On/Off and low-middle-high14 LED
- Color: Gray, Black,White
- Material: ABS and rubber
- Product size:400mm
- Weight: 46g
- Lm:30-90
- Power:2W
- Energy efficiency class: E



23mm

Three gears move light





LIGHTING SYSTEMS (CONTROLS & ACCESSORIES)



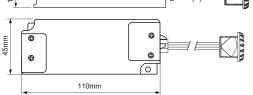
PANEL AND STRIP LIGHTING

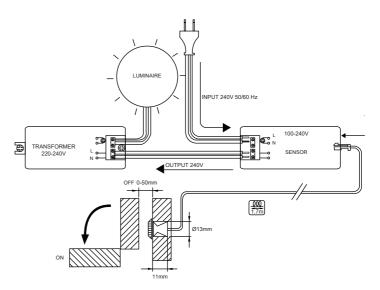
SNT'LUX

SNT-CMSC

MOTION DETECTION SENSOR FOR DOOR



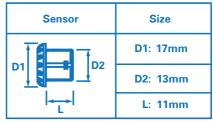




GENERAL FEATURESS

Detection range: less than 5cmON/OFF via the opening and closing

of the door





SNT-CMS2

MOTION DETECTION WITH DUAL SENSOR



MODEL NO.	RATED INPUT VOLT.	RATED OUTPUT VOLT.	RATED CURRENT	RATED LOAD
SNT-CMSC	AC100-240	AC100-240	max. 1A	max. 250W
SNT-CMS2	AC100-240	AC100-240	max. 1A	max. 500W





LIGHTING SYSTEMS (MAIN VOLTAGE)

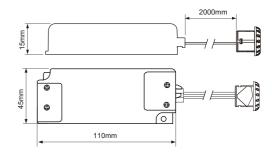
SNT-CMS

MOTION DETECTION SENSOR

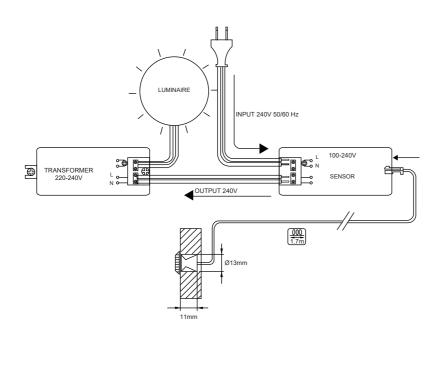


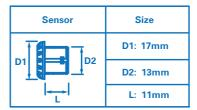
GENERAL FEATURESS

- Detection range: less than 5cm
- ON/OFF via hand motion



APPLICATION







MODEL NO.	RATED INPUT VOLT.	RATED OUTPUT VOLT.	RATED CURRENT	RATED LOAD
SNT-CMS	AC100-240	AC100-240	max. 1A	max. 250W



LIGHTING SYSTEMS (MAIN VOLTAGE)

SNT'LUX

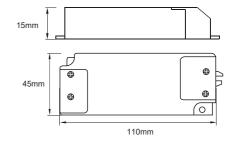
SNT-CTS

TOUCH ON/OFF SWITCH

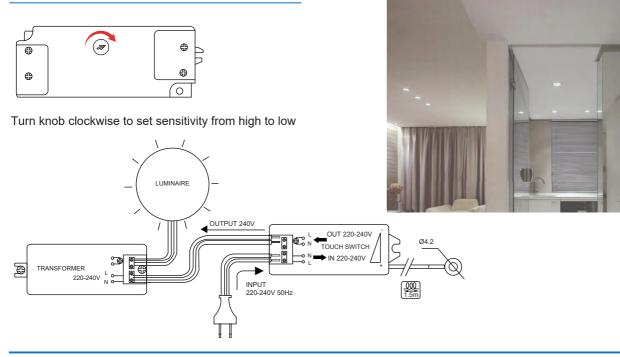


GENERAL FEATURESS

- Touch sensitivity adjustable
- Touch to switch on
- Touch again to switch off



APPLICATION



MODEL NO.	RATED INPUT VOLT.	RATED LOAD	RATED CURRENT	RATED LOAD
SNT-CTS	220-240~50Hz	500W	max. 2A	max. 250W
220-240V	Bedroom			



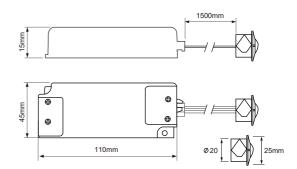
SNT-CPIR

PIR MOTION SENSOR SWITCH

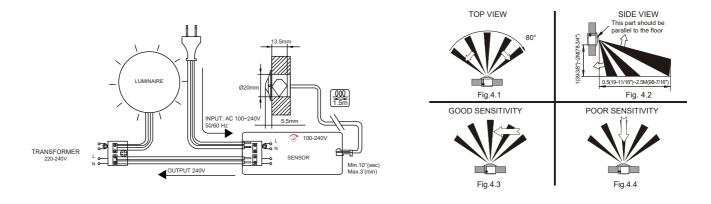


GENERAL FEATURES

- Body motion detection sensor
- Detection range: max. 2.5m
- \bullet Detection angle: 80°
- Lighting time: 10 sec.- 3 min.



APPLICATION



MODEL NO.	RATED INPUT VOLT.	RATED OUTPUT VOLT.	RATED CURRENT	RATED LOAD		
SNT-CPIR	AC100-240	AC100-240	max. 1A	max. 250W		



SNT-IRS

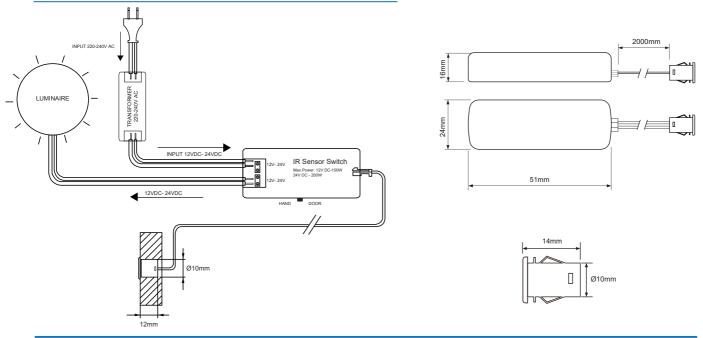
12V - 24V DOOR AND HAND WAVING SENSOR



GENERAL FEATURESS

- Input & output:12VDC- 24VDC
- Max. power output:12VDC-100W 24VDC-200W
- Mounting type: Recessed mounting /
 - Surface mounting
- Max. current:10A
- Sensing range: \leq 6-7cm (or customized)
- Cable length:2m sensor cable
- 1m input cable with LED mini connector
- 1m output cable with LED mini connector
- Sensor size:13x14mm (cutout:10mm)
- Function switchable:
- switch ON/OFF when the door opens or closes
- switch ON/OFF when the hand waves

APPLICATION



MODEL NO.	RATED INPUT VOLT.	RATED OUTPUT VOLT.	RATED CURRENT	RATED LOAD
SNT-IRS	12V DC-24V DC	12V DC-24V DC	max. 10A	max. 200W



SNT-PIRS

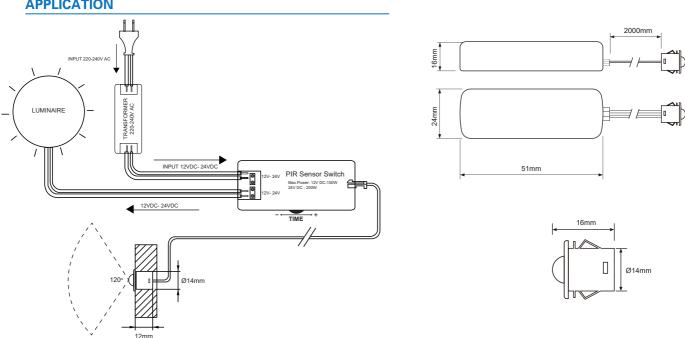
12V-24V PIR SENSOR



GENERAL FEATURESS

- Input & output:12VDC- 24VDC
- Max. power output:12VDC-100W / 24VDC-200W
- Mounting type: Recessed mounting / Surface mounting
- Max. current:10A
- Sensing distance : 1-3 m
- Sensing range : approx. 120°
- Time adjustable : 10 sec. 150 sec.
- Cable length:2m sensor cable
- 1m input cable with LED mini connector
- 1m output cable with LED mini connector

APPLICATION



MODEL NO.	RATED INPUT VOLT.	RATED OUTPUT VOLT.	RATED CURRENT	RATED LOAD
SNT-PIRS	12V DC-24V DC	12V DC-24V DC	max. 10A	max. 200W



LIGHTING SYSTEMS (LOW VOLTAGE)

12V-CDS2

DC 12V TOUCH DIMMER SWITCH





Surface mounting bracket for sliding and locking

2m cable with touch ring outer dia.11mm thickness 0.5mm

SPECIFICATIONS

MODEL NO.	RATED INPUT	RATED LOAD	LIGHTENING CABLE
12V-CPIR	12V DC	max. 30W	2x2m lead with mini connector
12V-CDS	12V DC	max. 30W	2x2m lead with mini connector
12V-CDS2	12V DC	max. 100W	2x2m lead with JST connector

12V-CMS2

MODEL NO.	RATED INPUT	RATED LOAD	LIGHTENING CABLE
12V-CMS	12V DC	max. 30W	2x2m lead with mini connector
12V-CMS2	12V DC	max. 30W	2x2m lead with mini connector
12V-CMSC	12V DC	max. 30W	2x2m lead with mini connector
Kitchen Bedroom 12V Kitchen			

LIGHTING SYSTEMS (LOW VOLTAGE)

SNT-USB7

DOUBLE USB SOCKET DC 5V TO DC 5V 3A

SNT-USB8

DOUBLE USB SOCKET DC 12/24V TO DC 5V 3.4A



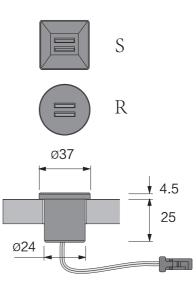
Type A: 2xUSB without ground plated



Type B: 2xUSB with metal clips

GENERAL FEATURESS

- For recess mounting
- Bottom plate for extended fixing optional
- Finish: black / white / silver coating
- Self-power: <0.5W





MODEL NO.	RATED INPUT VOLT.	RATED OUTPUT CURRENT	LIGHTENING CABLE
SNT-USB7	DC 5V 3A	5V 3A	2m lead with USB connector
SNT-USB8	DC 12 2A/24V 1A	5V max.1x3.4A/2x1.7A	2m lead with LED mini plug



LIGHTING SYSTEMS (LOW VOLTAGE)

SNT'LUX

SNT-USB3F

RECESSED 5W/10W WIRELESS CHARGER WITH USB SOCKET





BLACK

WHITE

ACCESSORIES(optional)





L59xW40xH18mm

1.8M 24&28#PVC WIRE (90° Micro 5pin+USB A) -Input: 100-240V~50/60Hz,0.6A Max. -Output: DC 5V 3.0A, 9V 2.0A, 12V 1.5A USB adapter

WL003

RECESSED WIRELESS FAST CHARGER

SILVER



ELECTRICAL AND PHOTOMETRIC CHARACTERISTICS

- Input: DC 5V 10V / 2A
- Output: 10W(max) / 7.5W / 5W
- Charging distance: <8mm
- Charging efficiency: 72%
- Material: ABS and PC

SPECIFICATIONS

MODEL NO.	RATED INPUT VOLT.	RATED OUTPUT CURRENT	LIGHTENING CABLE
SNT-USB3F	DC 9V 2A	5V 1A / 10W	plug-in power adaptor with 1.8m cable and micro USB plug
WL003	DC 5V - 10V 2A	10W(max.) / 7.5W / 5W	plug-in power adaptor with 1.8m cable and micro USB plug

16



GENERAL FEATURESS

- Comply with QI standard
- For recess mounting
- Input with micro USB socket, plug-in power adaptor and lightening cable optional
- With sliding shuttle for protection of water and dust
- With 2 x LED lamp indicating working status
- Finish: black / white / silver coating

ELECTRICAL AND PHOTOMETRIC CHARACTERISTICS

USB3F:

- Input: 9V2A, QC3.0
- Output: DC 5V 1A

Wireless charging:

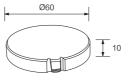
- Input: DC 9V 2A
- Output: 10W
- Wireless charging distance: <8mm
- Energy conversion rate: >70%
- Self-power consumption < 0.3W

LIGHTING SYSTEMS (POWER)

SNT-USB4F

HIDDEN WIRELESS CHARGER QUICK CHARGING SUPPORT





Cutout: Ø60mm



GENERAL FEATURESS

- Comply with Qi standard, protect your mobile phone charging socket
- Hidden in the non-metal material, such as wooden boards
- Built-in overvoltage, overheating, short-circuit protection
- With snap-in mechanism and 1.5m cable with USB plug
- Finish: black

ELECTRICAL AND PHOTOMETRIC CHARACTERISTICS

- Standard: Qi V1.2 compliant
- No. of coil: 1 pc
- Wireless charging distance: <8mm
- Input voltage: DC 5-9V±5%
- Input current: 2A
- Power loading: max.10W
- Wireless charging efficiency: ${\geq}75\%$
- Operating temperature: 0-40 °C
- Self-power consumption < 0.5W
- If power adaptors are QC3.0 or 9V2A above, mobile phones support 15W wireless fast charging, meanwhile mobile phones and wireless charger are compatiable, then max. output of wireless charging can be 15W





Compatiable with the most of QiEnabled mobile phones on the market

SPECIFICATIONS MODEL NO. RATED INPUT VOLT. RATED OUTPUT LIGHTENING CABLE SNT-USB4F DC 5-12V 2A 1.5m cable with USB plug

 5V 2A	Kitchen	Bedroom	Living room	Public area	IP20
---------------	---------	---------	----------------	----------------	------



5V 3.6A adapter needed

LIGHTING SYSTEMS (POWER)

SNT'LUX

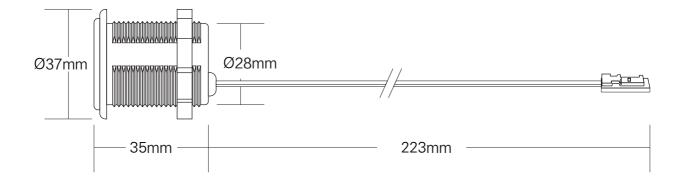
SNT-USB9

TYPE-C/PD sockek + USB A QC 3.0 Fast Charging Socket



GENERAL FEATURESS

- USB charger
- incl. TYPE-C/PD sockek + USB A QC 3.0 fast charging socket
- input 12V 24V
- output 5V 3.1A/7V 2.4A/12V 1.5A
- 20cm cable 2x0.75mm²PVC + connector



SPECIFICATIONS								
MODEL NO.	RATED INPUT VOLT.	RATED OUTPUT CURRENT	LIGHTENING CABLE					
SNT-USB9	DC 12V - 24V	5V 3.1A/7V 2.4A/12V 1.5A	20cm cable 2x0.75mm ² PVC + connector					
12V-24V	Bedroom Living Displ	^{ay} IP20						

50

LIGHTING SYSTEMS (POWER)

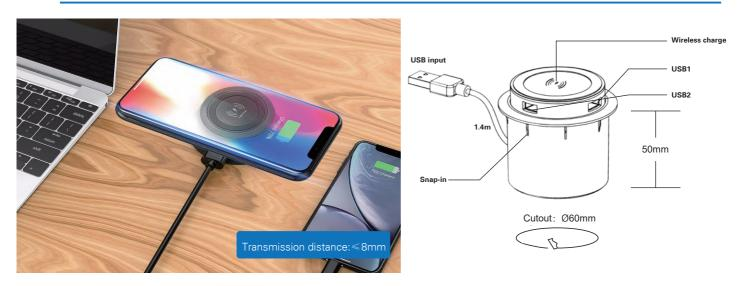
SNT-USB10

EMBEDDED MULTI-FUNCTION WIRELESS CHARGER



GENERAL FEATURESS

- Input: QC 3.0 / DC 9V 3.5A
- Output1(wireless charge): 5W / 7.5W / 10W
- Output2(USB1): 5W Max
- Output3(USB2): 5W Max
- Installation diameter: 60mm
- Transmitter distance:≤8mm
- Charging efficiency: 75%
- In accordance with WPC 1.2.4 Qi standard
- Dimension: D70 x H50mm
- Weight: 70g





Compatiable with the most of QiEnabled mobile phones on the market

MODEL NO.	RATED INPUT VOLT.	OUTPUT
SNT-USB10	QC3.0 / DC 9V 3.5A	5W / 7.5W / 10W
Kitchen €V-9V	Bedroom	IP20

SNT-USB11

EMBEDDED MULTI-FUNCTION WIRELESS CHARGER

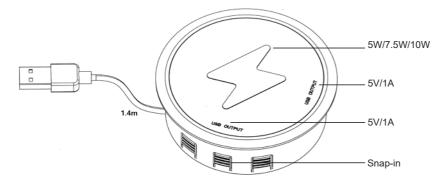


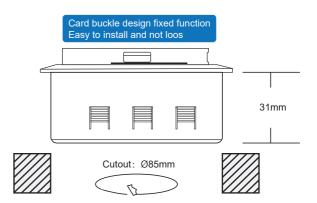
GENERAL FEATURESS

- USB push hidden design, keep desktop cleaning
- Overcurrent protection, overvoltage protection
- Short-circuit protection, temperature protection
- Metal foreign body detection protection

ELECTRICAL AND PHOTOMETRIC CHARACTERISTICS

- Input: QC3.0 / DC 9V 3.5A
- Output power: 5W / 7.5W / 10W
- Wireless transmission distance: 3-10mm
- Wireless charging efficiency: 75%
- In accordance with WPC 1.2.4 Qi standard
- Dimension: D96 x H31mm
- Weight: 150g

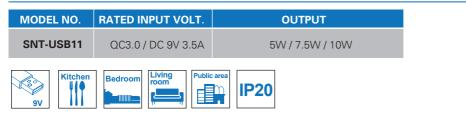




Charge three devices at the same time, please choose 30W adapter



Compatiable with the most of QiEnabled mobile phones on the market



LIGHTING SYSTEMS (MAIN VOLTAGE)

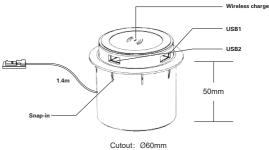
SNT-USB10B

EMBEDDED MULTI-FUNCTION WIRELESS CHARGER



GENERAL FEATURESS

- Input: DC 12V-24V 2A
- Output1(wireless charge):5W / 7.5W / 10W
- Output2(USB1): 5W Max
- Output3(USB2): 5W Max
- Installation diameter: 60mm
- Transmitter distance:≤8mm
- Charging efficiency: 75%
- In accordance with WPC 1.2.4 Qi standard
- Dimension: D70 x H50mm
- Weight: 70g
- Recommended power of driver: 30W



SNT-USB11B

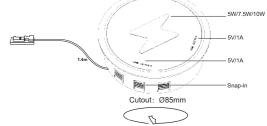
EMBEDDED MULTI-FUNCTION WIRELESS CHARGER



ELECTRICAL AND PHOTOMETRIC CHARACTERISTICS

57

- Input: DC 12V-24V 2A
- Output power: 5W / 7.5W / 10W
- Wireless transmission distance: 3-10mm
- Wireless charging efficiency: 75%
- In accordance with WPC 1.2.4 Qi standard
- Dimension: D96 x H31mm
- Weight: 150g
- Recommended power of driver: 30W





Compatiable with the most of QiEnabled mobile phones on the market



SNT-USB16

USB A & TYPE C CHARGER



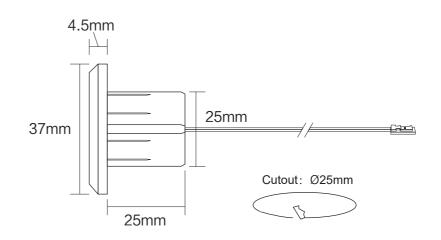
GENERAL FEATURES

- Recessed mounting
- Cover color: white / black / silver optional
 With 1.4m² x 0.34mm² cable and
- LED mini connector

ELECTRICAL AND PHOTOMETRIC CHARACTERISTICS

- Input 12/2.5A, 24V / 1.5A
- Output typeC PD 20W: 5V 3A,
 - 9V/2.22A, 12V1.5A,
- USB A 18W: 5V 3A, 9V/2.22A, 12V 1.5A
- Dimension: 37mmx 25mm, Cutout 25mm
- Drilling hole diameter: 25mm
- Stand-by power: < 0.2W
- Recessed mounting and screw fixing





MODEL NO.	RATED INPUT VOLT.	OUTPUT
SNT-USB16	12/2.5A, 24V / 1.5A	TypeC PD 20W: 5V 3A, 9V/2.22A, 12V1.5A USB A 18W: 5V 3A, 9V/2.22A, 12V 1.5A



LIGHTING SYSTEMS (MAIN VOLTAGE)

RFS1

2.4G 1xCHANNEL REMOTE DIMMER SWITCH SET



ADVANTAGE

- 2.4G worldwide applicable
- Output contacts 5A load design
- In case of losing remote control, or defect, via key on the receiver you still can switch on or off
- Wall mounting bracket available

ELECTRICAL AND PHOTOMETRIC CHARACTERISTICS

Transmitter

- Frequency: 2.4G
- Working range: 30m
- Working voltage: 3V (CR2032 battery)
- Working current: <6mA
- Static current: <8uA

Receiver

- Receving Frequency: 2.4G
- Working range: 30m
- Input voltage: DC 12V
- Output power: 60W (max.)
- Single channel load: 60W (max.)

TX1

Transmitter

Key function description

	ON	OFF	+	-
SHORT PRESS	ON	OFF	more brighter step by step	less brighter step by step
LONG PRESS	not working	OFF	dimming upwards	dimming downwards

RX1

Receiver

Key function description

LONG PRESS 2 SECONDS	LONG PRESS 5 SECONDS	SHORT PRESS
Learning mode, lights flash, showing learning status	ON	OFF

RFS2

2.4G 2xCHANNEL REMOTE DIMMER SWITCH SET



ADVANTAGE

- 2.4G worldwide applicable
- Output contacts 5A load design
- In the case of losing the remote control (or defect), you can still control the receiver via a key
- Wall mounting bracket available

ELECTRICAL AND PHOTOMETRIC CHARACTERISTICS

Transmitter

- Frequency: 2.4G
- Working range: 30m
- Working voltage: 3V (CR2032 battery)
- Working current: <6mA
- Static current: <8uA

Receiver

- Receive Frequency: 2.4G
- Working range: 30m
- Input voltage: DC 12V
- Output power: 60W (max.)
- Single channel: 30W (max.)

TX2

Transmitter

Key function description

	CH1/ON/OFF	CH2/ON/OFF	+	—
SHORT PRESS	SS ON/OFF ON/OFF		More brighter step by step	Less brighter step by step
LONG PRESS	Not working	Not working	Dimming upwards	Dimming downwards

RX2

Receiver

Key function description

LONG PRESS 2 SECONDS	LONG PRESS 5 SECONDS	SHORT PRESS
Learning mode, lights flash, showing learning status	ON	OFF

LIGHTING SYSTEMS (MAIN VOLTAGE)

RFS4

2.4G 4xCHANNEL REMOTE DIMMER SWITCH SET



ADVANTAGE

- 2.4G worldwide applicable
- Output contacts 5A load design
- In the case of losing the remote control (or defect), you can still control the receiver via a key
- Wall mounting bracket available

ELECTRICAL AND PHOTOMETRIC CHARACTERISTICS

Transmitter

- Frequency: 2.4G
- Working range: 30m
- Working voltage: 3V (CR2032 battery)
- Working current: <6mA
- Static current: <8uA

Receiver

- Receive Frequency: 2.4G
- Working range: 30m
- Input voltage: DC 12V
- Output power: 60W (max.)
- Single channel: 15W (max.)

TX4

Transmitter

Key function description

	CH1/ON/OFF/DIM	CH2/ON/OFF/DIM	CH3/ON/OFF/DIM	CH4/ON/OFF/DIM
SHORT PRESS ON/OFF		ON/OFF	ON/OFF	ON/OFF
LONG PRESS	CH1dimming circulated	CH2 dimming circulated	CH3 dimming circulated	CH4 dimming circulated

RX4

Receiver

Key function description

LONG PRESS 2 SECONDS	LONG PRESS 5 SECONDS	SHORT PRESS
Learning mode, lights flash, showing learning status	ON	OFF

W2C2-12/24

VARIO COLOR TEMPERATURE DIMMING 2.4G WARM WHITE TO COOL WHITE DIMMING

Transmitter (remote controller)



Receiver



L80xW70xH15.4mm

GENERAL FEATURESS

- 2.4G, 2wire wireless technology, worldwide acceptable
- In the case of losing the remote control (or defect), you can still control the receiver via a key
- Warm white to cool white changing
- With memory function
- With color changing wheel and energy-saving mode
- Wall mounting holder included

ELECTRICAL AND PHOTOMETRIC CHARACTERISTICS

Transmitter (remote controller)

- Frequency: 2.4 G
- Remote controller working distance: 20 meters
- Working voltage range: 2.2-3.3 V (CR2032)

Receiver

- Input: DC 12V/24V
- Output current: 5A
- Output power: 30W/60W
- Dimming mode: PWM
- Color temeperatur: 3000-6000K
- Receiver frequency: RF 2.4 GHz
- Receiving distance: 20 meters



MODEL NO.	DESCRIPTION	INPUT CABLE	OUTPUT CABLE	
W2C2-12	12V DC 5A 30W	$0.15\ m\ 2x0.5 mm^2$ cable with LED mini plug LV-MP	0.15m 2x0.5mm ² cable with 6 way connector LV-06D	
W2C2-24	24V DC 5A 60W	0.15 m 2x0.5mm ² cable with LED mini plug LV-MP	0.15m 2x0.5mm ² cable with 6 way connector LV-06D	

LIGHTING SYSTEMS (MAIN VOLTAGE)

GENERAL FEATURESS

overheating prevention

• SELV equivalent

EMC standard

• Open cicuit, short circuit, over load and

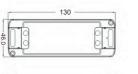
Simple installation with terminal blockRI suppression according to the new

~

LED DRIVER CONSTANT VOLTAGE

15W / 20W





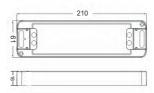
165

18





60W





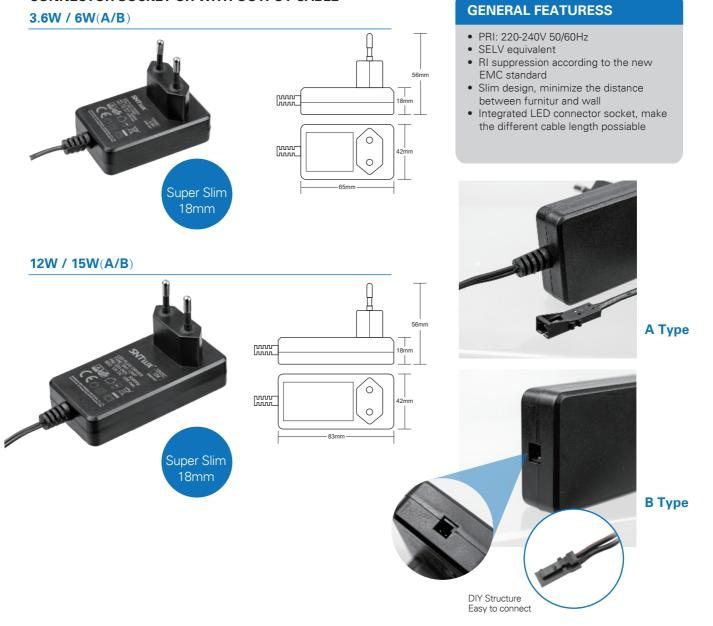
MODEL NO.	INPUT VOLTAGE F	INPUT REQUENCY	OUTPUT VOLTAGE	OUTPUT CURRENT(mA)	POWER FACTOR	MAX.LOAD	AMBIENT TEMPERATURE	DIMENSION (mm) LxWxH
SNT-12V15WB	220-240V AC	50/60Hz	12V	100-1250mA	>0.76	15W	-20°C+40°C	130x46x16mm
SNT-24V15WB	220-240V AC	50/60Hz	24V	100-625mA	>0.76	15W	-20°C+40°C	130x46x16mm
SNT-12V20WB	220-240V AC	50/60Hz	12V	100-1660mA	>0.78	20W	-20°C+40°C	130x46x16mm
SNT-24V20WB	220-240V AC	50/60Hz	24V	100-830mA	>0.78	20W	-20°C+40°C	130x46x16mm
SNT-12V30WB	220-240V AC	50/60Hz	12V	100-2500mA	>0.92	30W	-20°C+40°C	165x46x18mm
SNT-24V30WB	220-240V AC	50/60Hz	24V	100-1250mA	>0.92	30W	-20°C+40°C	165x46x18mm
SNT-12V60WB	220-240V AC	50/60Hz	12V	100-5000mA	>0.92	60W	-20°C+40°C	210x61x18mm
SNT-24V60WB	220-240V AC	50/60Hz	24V	100-2500mA	>0.92	60W	-20°C+40°C	210x61x18mm





RoHS

SUPER SLIM LED PLUG-IN DRIVER WITH CONNECTOR SOCKET OR WITH OUTPUT CABLE



MODEL NO.	INPUT VOLTAGE	INPUT FREQUENCY	OUTPUT VOLTAGE	OUTPUT CURRENT(MA)	POWER FACTOR	MAX.LOAD	STANDBY COMSUMPTION	AMBIENT TEMPERATURE	DIMENSION (MM) LXWXH
SNT-3.6WP	220-240V AC	50/60Hz	12V	100-1250mA	0.75	3.6W	<0.1W	-20°C+40°C	65x42x56mm
SNT-6WP	220-240V AC	50/60Hz	12V	100-625mA	0.75	6W	<0.1W	-20°C+40°C	65x42x56mm
SNT-12WP	220-240V AC	50/60Hz	12V	100-1660mA	0.72	12W	<0.5W	-20°C+40°C	83x42x56mm
SNT-15WP	220-240V AC	50/60Hz	12V	100-830mA	0.76	15W	<0.5W	-20°C+40°C	83x42x56mm



EN 61347-2-13 EN 55015 EN 61347-1 EN 61000-3-2 EN 61000-3-3

EN 61547

LIGHTING SYSTEMS (MAIN VOLTAGE)

SUPER SLIM LED DRIVER CONSTANT VOLTAGE

15W / 20W




GENERAL FEATURESS

• Open circuit, short circuit, over load and overheating protection

~

- SELV equivalent
- RI suppression according to the new EMC standard
- Cable connection with terminal possiable. Prewired cable strongly recommanded

30W



MODEL NO.	INPUT VOLTAGE	INPUT FREQUENCY	OUTPUT VOLTAGE	OUTPUT CURRENT(MA)	POWER FACTOR	STANDBY COMSUMPTION	MAX.LOAD	AMBIENT TEMPERATURE	DIMENSION (MM) LXWXH
SNT-12V15WB	220-240V AC	50/60Hz	12V	100-1250mA	>0.76	< 0.4W	15W	-20°C+40°C	144x46x16mm
SNT-24V15WB	220-240V AC	50/60Hz	24V	100-625mA	>0.76	< 0.4W	15W	-20°C+40°C	144x46x16mm
SNT-12V20WB	220-240V AC	50/60Hz	12V	100-1660mA	>0.78	< 0.4W	20W	-20°C+40°C	144x46x16mm
SNT-24V20WB	220-240V AC	50/60Hz	24V	100-830mA	>0.78	< 0.4W	20W	-20°C+40°C	144x46x16mm
SNT-12V30WB	220-240V AC	50/60Hz	12V	100-2500mA	>0.92	0.5W	30W	-20°C+40°C	178x46x18mm
SNT-24V30WB	220-240V AC	50/60Hz	24V	100-1250mA	>0.92	0.5W	30W	-20°C+40°C	178x46x18mm



EN 61347-1 EN 61347-2-13 EN 55015 EN 61000-3-2 EN 61000-3-3 EN 61547

61

ACCESSORIES FOR CABINET LIGHT

SNT'LUX

7.6mm Mini HVL760 Connector System

250V 2 pole/3 pole high voltage connector system for luminaires



• The 7.6mm MiniHVL760 connector system is designed according to the IEC60320 standard for lighting industry applications

The system is applicable for power connections and coupling between lumps such as wiring for lighting for office, kitchen, bathroom, shop, or household furniture, display cabinets and mountable lighting

• 7.6mm outer diameter including the mini plug in order to fit into an 8mm furniture hole

 Connection: 2.5A 250V AC • Power Cable: all come with 2m VDE H03VVH2-F 2x0.75mm²

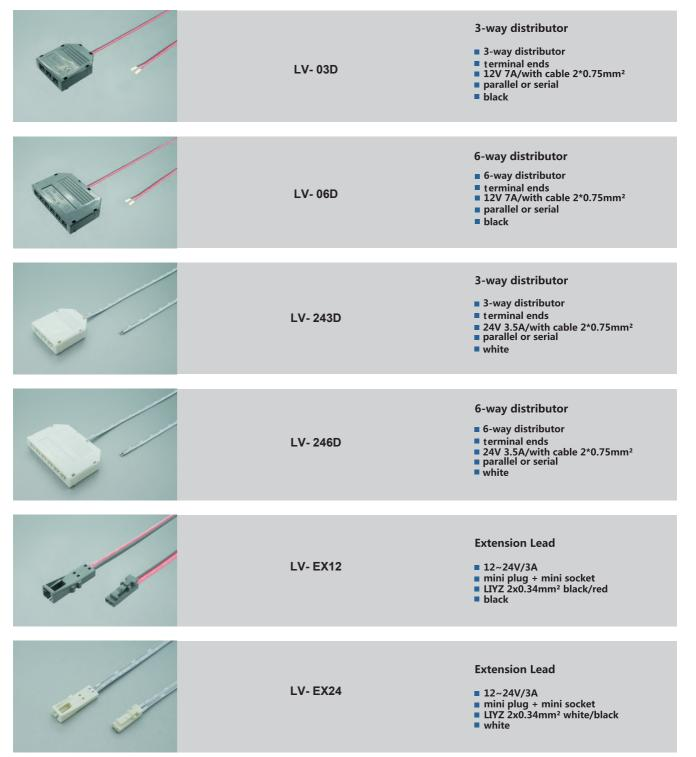


 Power Cable: all come with 2m VDE H03V 	VH2-F 2x0.75mm ²	
	HV - FME	Extension Lead mini male plug mini female socket 2.5A/250V AC H03VVH2-F 2x0.75mm ² white white
	HV - FMES	Extension Lead mini male plug for connecting switch mini female socket 2.5A/250V AC H03VVH2-F 2x0.75mm ² white red
12	HV - 01D	Supply Lead mini female socket euro plug 2.5A/250V AC H03VVH2-F 2x0.75mm ² white white
	HV - 02D	Supply Lead/2-way distributor 2-way distributor euro plug 2.5A/250V AC H03VVH2-F 2x0.75mm ² white white
	HV - 02DS	Supply Lead/2-way distributor 1-way distributor+switch(red hole=switch) euro plug 2.5A/250V AC H03VVH2-F 2x0.75mm ² white white
	HV - 06D	Supply Lead/6-way distributor 6-way distributor(1way closed) euro plug 2.5A/250V AC H03VVH2-F 2x0.75mm ² white white
	HV - 06DS	Supply Lead/6-way distributor+switch 6-way distributor+switch(red hole=switch) euro plug 2.5A/250V AC H03VVH2-F 2x0.75mm ² white white
•	HV - EuroS	Surface Mounted Switch Ø65 end minihvl 760 red plug 2.5A/250V AC H03VVH2-F 2x0.75mm ² white silver colour
	HV - EuroR	Recess M ounted Switch Ø 65 end minihvl 760 red plug 2.5A/250V AC H03VVH2-F 2x0.75mm ² white silver colour

SNT'LUX CONSTANT VOLTAGE PLUG-IN LED DRIVER

12V LED Mini Connector System for LED lights

- The mini connector system is a 2 pole appliance wiring system, developed for cabinet LED lighting and furniture LED lighting
- It includes the coupling (plug & socket), 3-way, 4-way, 6-way, and 10-way distribution, as well as two PCB sockets
- All distributors have parallel and series circuits
- The plug is only 5.0mm wide (fits though an 8mm furniture hole)
- Connection: 3A, 12V DC
- All cables come with a 0.3m VDE H03VVH2-F 2×0.5mm² or LIYZ 2×0.34mm²





Dongguan Speedtek Electronic Co., Ltd.

Add.: 3F, 6 Building, Yingshuo Industrial Park, 177 Wenming Rd., Qiaotou Town, Dongguan, Guangdong, 523520 ChinaPhone: 0086 769 81036985E-mail: snt@speedtek.com.cnWeb.: www.speedtek.com.cn